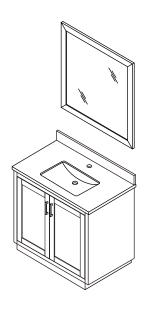
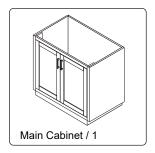


- Prior to installation please check received items against the "Packing List". Please report any missing items to your retailer immediately.
- Protect all surfaces from sharp objects, high heat sources, direct prolonged sunlight and chemical hazards.
- Professional installation recommended.
- Please install on a level surface. If minor door and drawer alignment is required, please follow the easy directions below.



#### **PACKING LIST**

(Not all components may be included, depending upon your purchase)



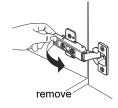


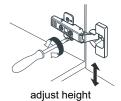




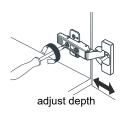
# HOW TO ADJUST HINGES (if required)











#### REQUIRED TOOLS NOT IN BOX







Phillips Screwdriver



Tape measure



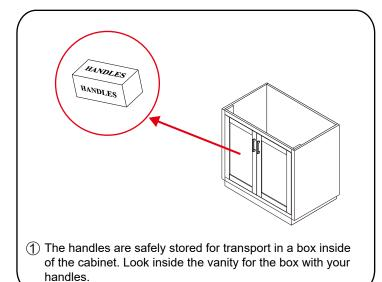
Pencil

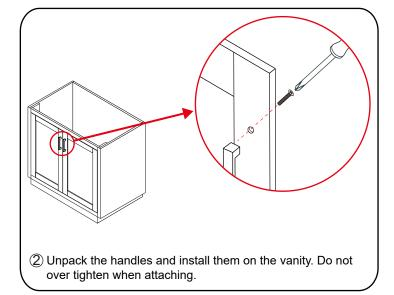


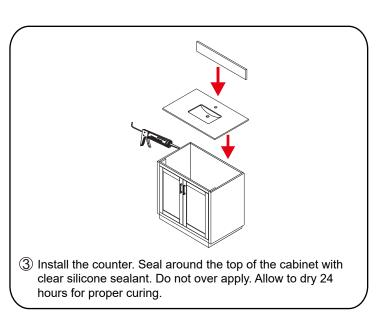
Electric Drill

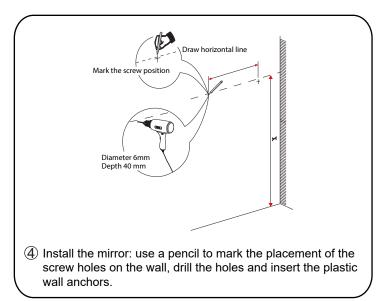


### INSTALLATION INSTRUCTIONS

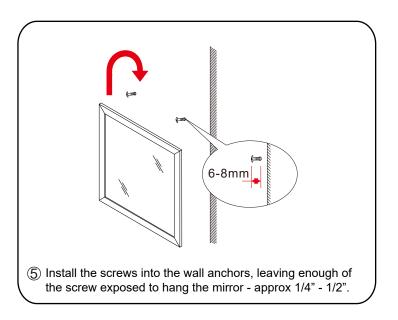




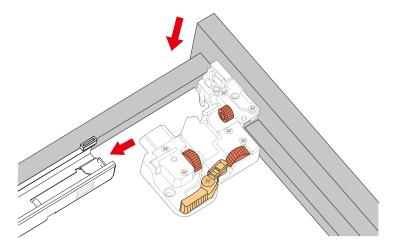






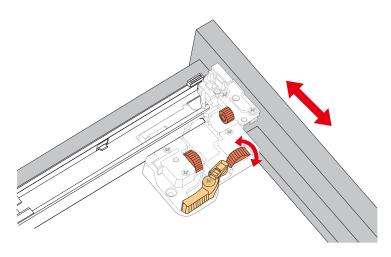


## HOW TO ADJUST DRAWER SLIDES (if required)

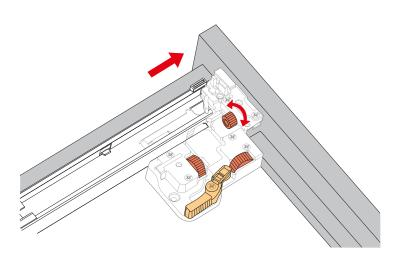


Up and Down Adjustment

# WYNDHAM COLLECTION



Side Adjustment



Depth Adjustment



Scan the QR code with your phone to watch detailed video instructions or visit www.wyndhamcollection.com/3dslides